Big Blue[®] Air Pak[®]

Heavy Industrial Applications

Railroad Maintenance Mining Maintenance Maintenance and Repair Rigs

Quick Specs

Processes Stick (SMA

Stick (SMAW) MIG (GMAW) Flux Cored (FCAW) Submerged Arc (SAW) AC TIG (GTAW)* DC TIG (GTAW) Stud Welding — 1/2 in (12.7 mm) Air Plasma Cutting with Optional Spectrum Models Air Carbon Arc (CAC-A) 1/2 in (12.7 mm) Carbons Battery Charging/Jump-Starting* Air Compressor

Output Range

DC Stick 45–750 A MIG/FCAW 14–40 V DC TIG 20–450 A AC 20–575 A* Battery Charge 12/24 V, 50–750 A*

*Deluxe Model Only.

Issued January 2005 • Index No. ED/10.5

Engine-Driven Welder/ AC Generator/Air Compressor



Weld Output Rated at 104°F (40°C)

Stick 600 A, 44 V, 26.4 kW, 40% Duty Cycle Stick 550 A, 42 V, 23.1 kW, 60% Duty Cycle MIG/FCAW 500 A, 40 V, 20 kW, 100% Duty Cycle AC TIG 400 A, 26 V, 10.4 kW, 100% Duty Cycle*

Generator Output Rated at 104°F (40°C)

5,500 Watts Peak — 4,000 Watts Continuous 20,000 Watts 3-Phase/12,000 Watts 1-Phase Continuous*

Air Compressor 100 PSI, 60 CFM, 100% Duty Cycle

Weight Net: 1931 lb (876 kg) Ship: 1982 lb (899 kg)

The Power of Blue[®].

Welder/generator/air compressor. One machine that will do it all. Designed and built to be the most reliable highoutput system in the world.

Ingersol Rand。 ultra-reliable industrial rotary screw air compressor. Belt-driven with automatic belt tensioner with a life expectancy of 30,000 hrs.

Independent compressor controls.

On/off switch for applications not requiring compressed air. At **idle speed** will produce 100 PSI at 40 CFM.

Weatherproof Lexan[®] nameplate resists cracking and fading, and is color-coded for ease of operation.

Enclosed robust case design protects internal components from impact and allows air flow to cool and prolong the life of the engine. Also reduces sound levels.

GFCI receptacle as required on most job sites to protect operators from electrical hazards.





Welder/Generator/Air Compressor is warranted by Miller for 3 years, parts and labor. Engine is warranted by Deutz for 3 years.



Miller Electric Mfg. Co. An Illinois Tool Works Company 1635 West Spencer Street Appleton, WI 54914 USA

International Headquarters

Phone: 920-735-4505 USA FAX: 920-735-4134 Canadian FAX: 920-735-4169 International FAX: 920-735-4125 Web Site www.MillerWelds.com



engine provides ample power at high altitudes.

Low maintenance with easy single-side access to engine and 500 hour oil changes for both engine and compressor.

Quiet at only 70 dB (95 Lwa) when idle, 79 dB (104 Lwa) at maximum output. Improves work site communications.

Hot Start[™] provides positive stick electrode starts to make it easy to start all types of electrodes.

Arc-Drive makes welding easy. Automatically enhances Stick welding, especially on pipe, by focusing the arc and preventing the electrode from going out.

Optional AC/DC/battery charge/ jump-start for AC TIG welding and 12 or 24 volt batteries. Simply

and 12 or 24 volt batteries. Simply select the battery voltage and connect cables to the separate battery output studs.

(High-frequency unit required for AC TIG.)



Specifications (Subject to change without notice.)



Welding Mode	Weld Output Range	Weld Output Rated at 104° F (40° C) NEMA Amperage and Voltage	Max. Open- Circuit Voltage	Generator Output Rated at 104° F (40° C)	Dimensions**	Weight Without Fuel***
CC/DC	20-750 A	600 A, 44 V, 26.4 kW, 40% Duty Cycle 550 A, 42 V, 23.1 kW, 60% Duty Cycle 500 A, 40 V, 20 kW, 100% Duty Cycle	95	Peak: 5500 watts Continuous: 4000 watts, 120/240 VAC, 34/17 A, 60 Hz	H: 43 in (1092 mm) W: 28-1/2 in	Net: 1931 lb (876 kg) Ship: 1982 lb
CV/DC	14-40 V	500 A, 40 V, 20 kW, 100% Duty Cycle	56	while welding	(724 mm)	(899 kg)
CC/AC*	20-575 A	400 A, 36 V, 14.4 kW 100% Duty Cycle	64	Optional kW 3-phase, 20 kW, 36 A, 240 VAC	D: 67-1/2 in (1715 mm)	Deluxe Model
Battery* Charge Jump-Start	12/24 V	750 A, 12 V, Jump-Start 750 A, 24 V, Jump-Start	14/28	1-phase, 12 kW, 50 A, 120/240 VAC while not welding	(,	Net: 1956 lb (887 kg) Ship: 2007 lb (910 kg)

Meets NEMA and IEC output ratings. *Only available on deluxe model. **Additional 7 in (178 mm) to top of exhaust. ***Additional 190 lb (86 kg) when fuel tank is full.

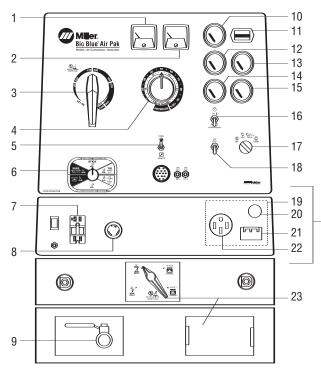
Engine

Engine Brand	Features	HP	Туре	Engine Speeds	Fuel Capacity	Oil Capacity	Automatic Engine Shutdowns
DEUTZ Deutz, BF4M 2011 Diesel	EPA certified, turbocharged direct-injected, liquid-cooled (oil) engine. Right side service access with 500 hr intervals for oil and filters. MSHA approved with purchase of certificate from Deutz dealer.	64	Four-cylinder, industrial, liquid- cooled engine	1850 Run 1235 Idle	25 gal (95 L)	11 qt (10.4 L)	Oil pressure Oil temperature

Air Compressor

Compressor Brand	Features	Free Air Delivery at 1850 RPM	Free Air Delivery at 1235 RPM	Working Pressure Constant	Duty Cycle	Oil Capacity	Automatic Compressor Shutdowns
Ingersoll Rand。 Ingersoll-Rand CE55 G1	Rotary screw with electric clutch for on/off. Oil change intervals 500 hrs (same as engine). Life expectancy 30,000 hrs.	60 cfm (1.70 m³/min)	40 cfm (1.13 m³/min) Idle	100 psig 7 bar	100%	5 qt (4.7 L)	Oil temperature

Control Panel



- 1. AC/DC Voltmeter*
- 2. AC/DC Ammeter*
- 3. Amperage Range Switch
- 4. Amperage/Voltage Adjust Control
- 5. Amperage/Voltage Adjust Switch and Remote Amperage/Voltage Adjust 14-Pin Receptacle
- 6. Process/Contactor Selector Switch
- 7. 120 VAC, 20 A GFCI Duplex Receptacle
- 8. 240 VAC, 30 A TwistLock Receptacle (NEMA L6-30)
- 9. Air Outlet Valve 3/4 in NPT
- **10.** Engine Oil Pressure Gauge

International Model

11. Engine Hour Meter

0

- Engine Coolant Temperature Gauge
 Fuel Gauge
- **14.** Battery Voltmeter
- **15.** Air Compressor Pressure Gauge
- **16.** Air Compressor On/Off Switch
- **17.** Engine Control Switch
- **18.** Starting Aid Switch*
- **19.** 20 kW, 3-Phase Generator*
- **20.** Strain Relief*
- 21. 50 A, 3-Phase Circuit Breaker*
- **22.** 50 A. 1-Phase 120/240 V
- Receptacle (NEMA 14-50)*
- 23. AC/DC/Battery Charge/ Jump-Start Switch*
- 24. International Model 240 VAC, 16 A Pin and Sleeve Receptacle

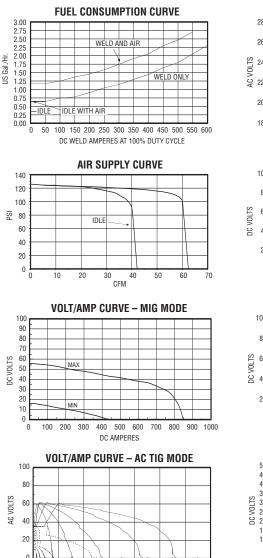
24

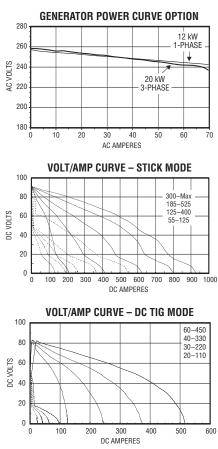
*On Select Models



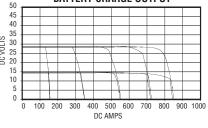
7

Performance Data











The Vault

The ultimate in control board reliability. Designed and built to operate in the harshest

conditions with a 99.7% reliability rating. This rugged solid-state control has sealed connections made through watertight plugs that make this component impenetrable to dust, moisture and corrosion.



IR Screw Compressor Belt-driven compressor with an electric clutch allowing the compressor to

be turned off if not needed. An automatic belt tensioner provides proper belt tension even after years of service. The compressor is protected by a high-temperature shutdown switch.



Toolless Generator Brushes 100% copperwound generator features quick

and easy brush and slip ring inspection. Brushes can be removed and/or replaced in a matter of seconds.

Genuine Miller Accessories

AC/DC/Battery Charge/Jump-Start Switch #195 148 Field

AC AMPERES

AC TIG welding and 12/24 V battery charge/ jump-starting system.

Lockable Fuel Cap Flame Arrestor Kit #043 947 Field

Fuel cap can be padlocked to prevent vandalism. A built in flame arrestor prevents flames or sparks from entering the fuel tank.

Cold Weather Starting Aids*

100 200 300 400 500 600 700

#043 959 Field 12 V intake manifold heater. **#195 086** Field 120 V oil pan heater element. *Note: for extreme cold weather both starting aids can be used in conjunction.

Weld Ammeter and Voltmeter #195 131 Field Panel-mounted AC/DC analog meters to monitor weld output.



Desiccant Air Dryer System #195 117 A regenerating inline air dryer system that eliminates moisture in the air stream to prevent air tool freeze-ups in cold climates. Internal thermostat and heating elements insure good air quality in all climates. The system can be mounted on the side of the machine or remotely for truck mount installations.





Vandalism Lockout Kit #195 118 Field Lockable hinged steel panels cover and protect name plate gauges and ignition switch (padlock included). Also includes engine compartment door lock and key.

Battery Lockout/Tagout Disconnect Switch #195 120 Field Lockable battery disconnect switch for safe routine maintenance.



Ordering Information

Equipment and Factory Opt	ions	Stock No.	Description	Qty.	Price
Big Blue [®] Air Pak [™] CC/CV Base Model International Model Cold Weather Model Deluxe Model		#907 062 #907 062-01-1 #907 062-04-1	Automatic Idle, Engine Gauges, 5.5 kW AC Generator 50/60 Hz, Dry Battery, Automatic Idle, Engine Gauges, 5.5 kW AC Generator Automatic Idle, Engine Gauges, 5.5 kW AC Generator, Weld Meters, Battery Lockout/Tagout Disconnect Switch, 12 V Intake Manifold Heater, 120 V Oil Pan Heater		
		#907 062-07- 1	Automatic Idle, Engine Gauges, 5.5 kW AC Generator, Weld Meters, Battery Lockout/Tagout Disconnect Switch, 12 V Intake Manifold Heater, 120 V Oil Pan Heater, Vandalism Lockout Kit, 20 kW Generator, AC/DC/Battery Charge/Jump-Start Switch		
ield Kit Accessories					
/eld Ammeter and Voltmete	er Kit	#195 131	AC/DC analog weld output meters		
ockable Fuel Cap Flame Arr	estor	#043 947	Padlock not included		
old Weather Starting Aids		#043 959 #195 086	12 volt intake manifold heater 120 volt oil pan heater		
esiccant Air Dryer System		#195 117	Removes moisture from air supply		
andalism Lockout Kit		#195 118	Lockable front control panel and engine compartment		
attery Lockout/Tagout Disc		#195 120	Allows machine battery to be disconnected and locked		
C/DC/Battery Charge/Jump	-Start Switch	#195 148	Field		
able Holder		#043 946	Stores up to 200 ft of 2/0 weld cable		
rotective Cover		#195 159	Will not fit over machine with cable holder attached		
emote Controls					
HC-14		#129 340	Hand control		
FCS-14		#043 554	Foot control		
MLS-14		#129 337	Momentary and maintained contact switch		
CC-14		#151 086	Fingertip control		
xtension Cords		#043 725	25 ft, 14-pin remote controls/24 VAC wire feeders		
		#043 726 #043 727	50 ft, 14-pin remote controls/24 VAC wire feeders 75 ft, 14-pin remote controls/24 VAC wire feeders		
tick Accessories					
Welding Leads		#173 851 #043 952	2/0, 350 A, 100% Duty Cycle, 50 ft stinger, 50 ft work clamp 2/0, 300 A, 100% Duty Cycle, 100 ft stinger, 50 ft work clamp		
Vire Feeders					
uitcase [™] 8VS Wire Feeder		#194 890	Includes contactor and gas valve. See Lit. Index No. M/6.4		
uitcase [™] X-TREME [™] 12VS		#195 500	Includes contactor and gas valve. See Lit Index No. M/6.41		
uitcase [™] 8RC		#194 938	See Lit Index No. M/6.5		
uitcase [™] 12RC		#194 940	See Lit Index No. M/6.5		
-32SL Wire Feeder		#109 294	See Lit. Index No. M/6.21		
Guns and Consumables			See Lit. Index No. M/10.0 and M/13.4		
IG Accessories					
HF-251D-1		#042 388	High frequency unit for AC TIG welding		
Water Coolant System			See Lit. Index No. AY/7.2		
IG Torch, Consumables					
railers and Hitches					
OFR-224 Trailer		#043 802	Off-road trailer with 2650 lb (1202 kg) capacity includes jack stand, safety chains and 2 in (50 mm) ball hitch		
HWY-224 Trailer		#043 805	Highway trailer with 2650 lb (1202 kg) capacity includes jack stand, safety chains, 2 in (50 mm) ball hitch, fender and lights		
HWY-430 Tandem Axle Trailer #0		#043 806	Highway trailer with 3750 lb (1701 kg) capacity. Hitch must be ordered separately.		
4-West Trailer #		#042 801	Off-road steerable trailer with 2570 (1166 kg) capacity		
· · · j.		#043 824 #043 863	2-1/2 in (64 mm). For 224 trailers only 3 in (76 mm). For 430 trailer only		
all Hitch		#043 864	2 in (51 mm). For 430 trailer only		
Clevis		#043 823	For 430 trailer only		1
Cable Tree		#043 826	Works on 224 and 430 trailers	1	



Distributed by: